NADRA BIO-VERISYS

Bio-Metric verification of clients through NADRA server

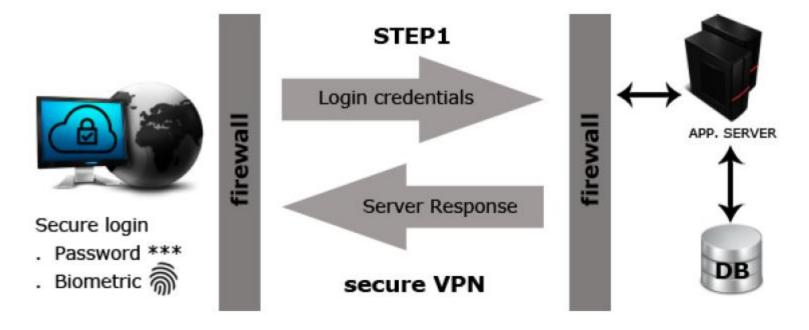




STEP-I

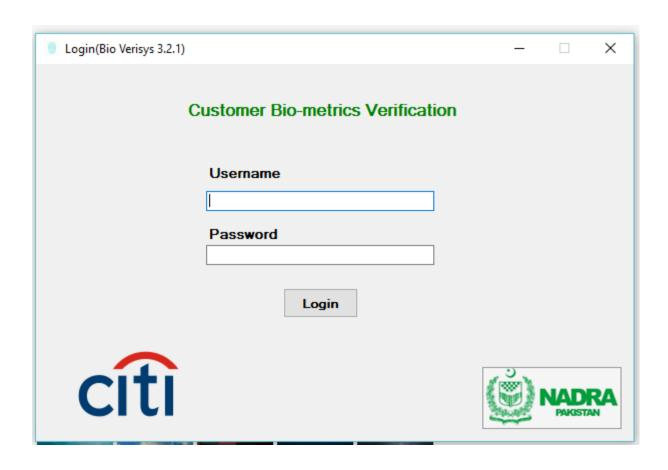
Secure login authentication from branch over VPN through head office server.

Demographic view of system



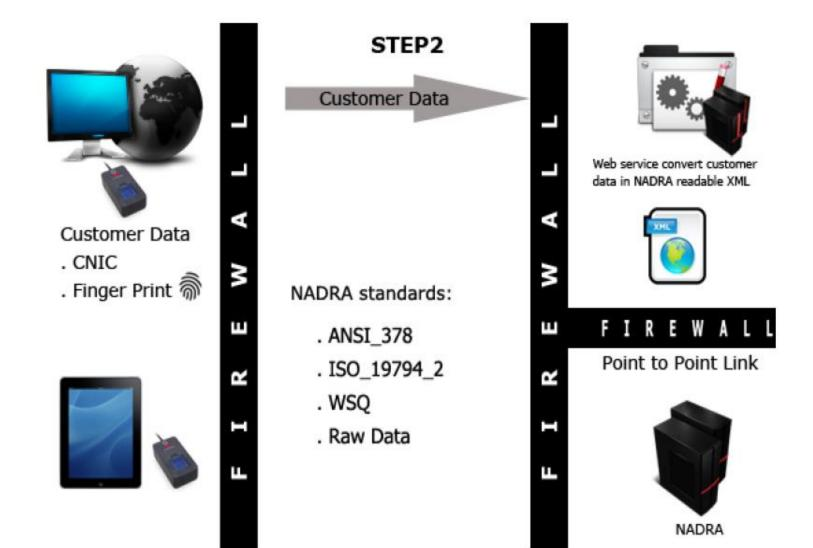
STEP-I

Secure login authentication from branch over VPN through head office server.



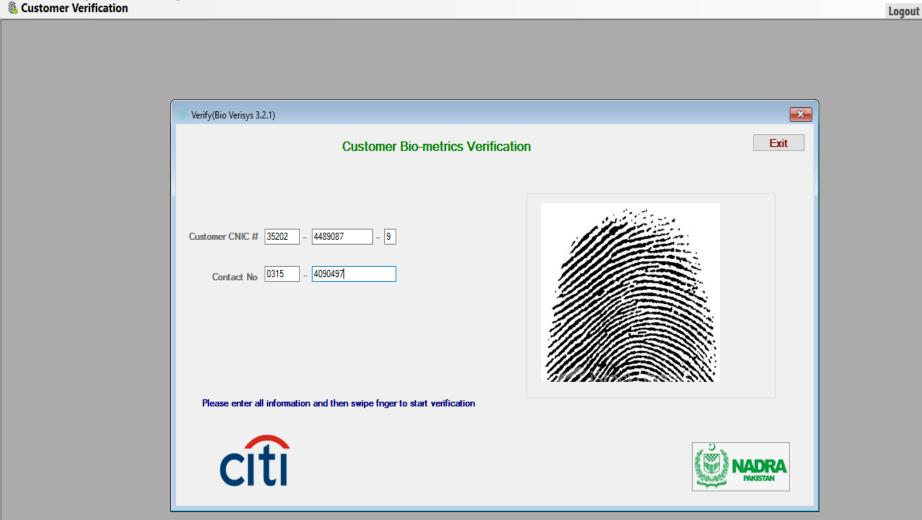
STEP-II

Customer finger print as per NADRA standards along with CNIC to head office server.



STEP-II

Customer finger print as per NADRA standards along with CNIC to head office server and send to NADRA server as Main(Bio Verisys 3.2.1) per required format for verification.

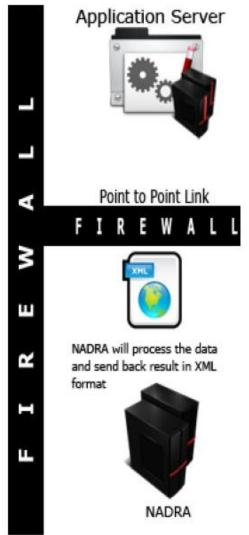


STEP-III

Head office server send data to NADRA server as per required format for verification.

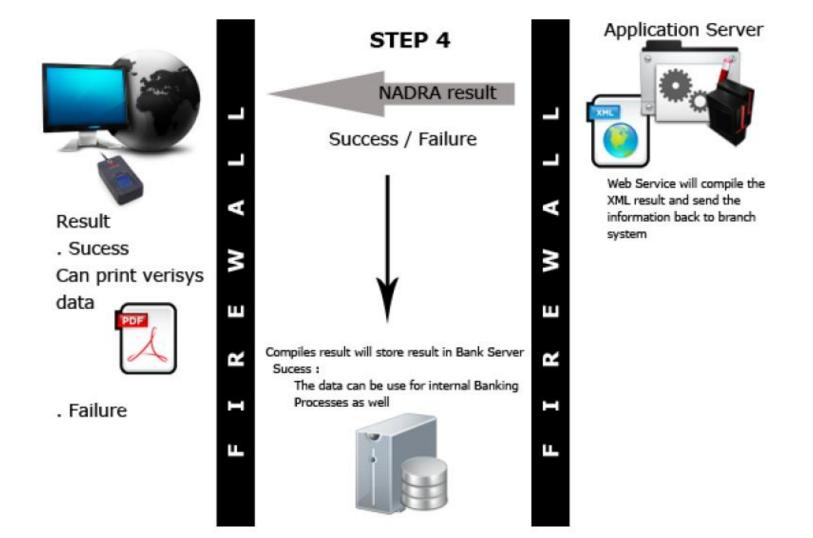


STEP3



STEP-IV

Success/Failure result from NADRA to main server and then to branch system.



STEP-IV

Success Result.

Verified Data(Bio Verisys 3.2.1)

Customer Bio-metrics Verification

CNIC # 35 2448 79

NAME :

FATHER/HUSBAND NAME

PERMANANT ADDRESS Yeg COMPAND OF THE PROPERTY OF THE PROPERTY

DATE OF BIRTH 8-19

BIRTH PLACE

EXPIRY DATE 2020-06-30 00:00:00.0

CARD TYPE idcard

2017-02-14 12:18:50








STEP-IV

Failure Result. As per rule 8 attempts can be done in single session.

Nadra Response: Finger did not match.

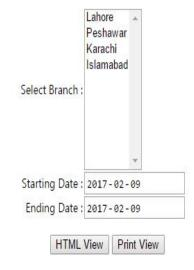


Please Select any one finger and then swap that figure for verification.

Outcomes

Multiple reports based on requirement of clients can be generated along with standard reports.

REPORTS > VERIFICATION REPORTS > BRANCH WISE



Sr. No	User	TR.ID	Date - CNIC	Name	Father Name	Present Address	Permanent Address	D.O.B	Birth Place	Picture	CINIC Expiry
1			2015-12- 28 3 00:00:00	● 59 ● ÷	*		0.00004 0000.000 0000.000	\$8- 600	•••		2020-06-30 00:00:00.0

System Administration

- 1. User Management.
- 2. Branches Management.
- 3. Branch User Management.
- 4. Bio-Metric Scanners handling and branch tagging.
- 5. User-Branch tagging.
- 6. Customization can be done as per client requirement.
- 7. Web based server application for system administration.
- 8. Desktop based secured application for Bio-Verisys.

Reporting

- CNIC Report.
 - 1. CNIC Activity Log.
 - 2. CNIC Print Activity Log.
 - 3. CNIC Print.
- 2. Verification Report.
 - 1. Branch Wise.
 - 2. CNIC Wise.
- 3. Retake Data List.
 - 1. Branch Based.
 - CNIC Based.
 - 3. Date Based.
 - 4. User Based.
- 4. Failure Reports.
 - 1. Branch Based.
 - CNIC Based.
 - 3. Date Based.
 - 4. User Based.
- 5. User Activity Log.